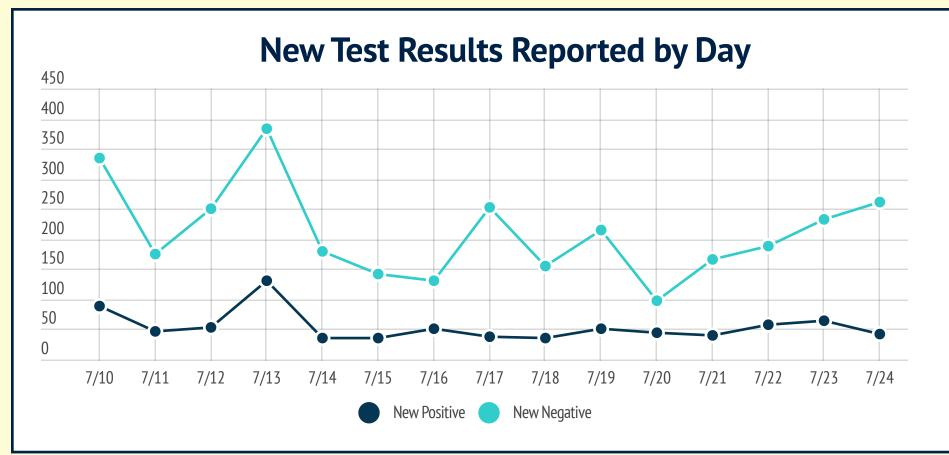
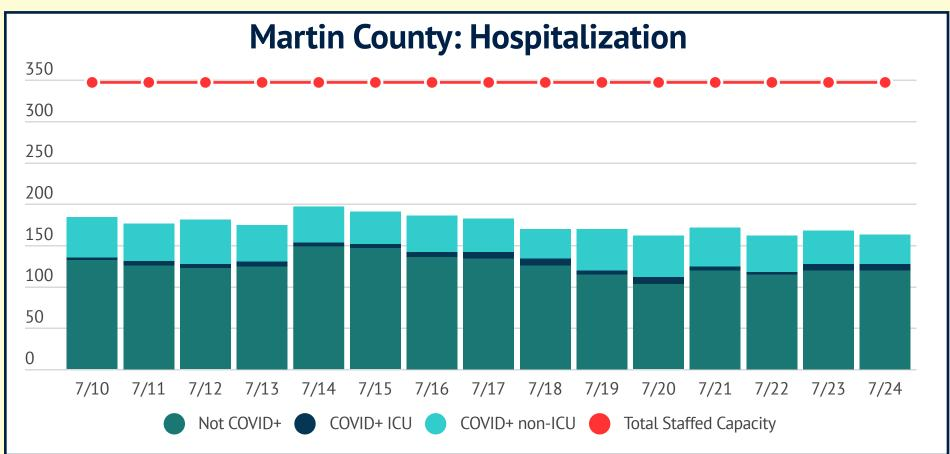
MARTIN TOGETHER

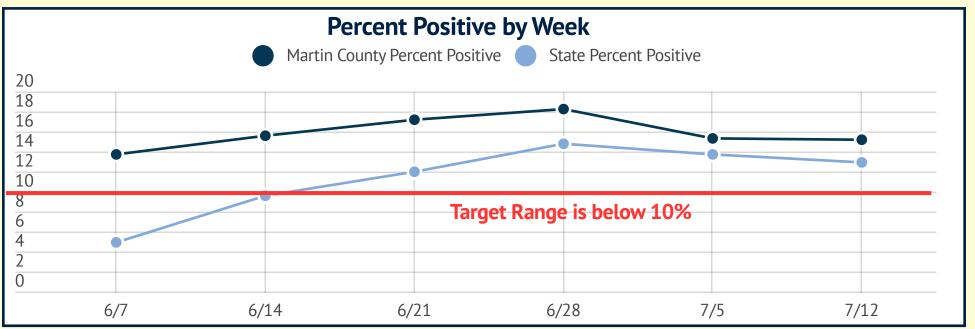






Cumulative ResultsTotal Positive Cases3,357Total Negative Test Results19,582Total Test Results22,972Overall Percent Positive Test Results14.61%Total Deaths58

1 6 1 5		
1,045	Non-resident	23
871	Other	108
226		
326		
158		
	871 226 326	871 Other 226 326



Staffed Canacity: Hospital Additional Information					
Starred Capacity. Hospitat Additional information			Staffed Canacity hads		
346	Total COVID+ Hospitalized	43	Staffed Capacity beds 🗸		
183	COVID+ ICU	8			
39	COVID+ non-ICU	35			
29	COVID+ on ventilator	4			
55	Admitted 7/23 for COVID	4			
47	Discharged on 7/23 for COVID	9	Available Occupied		
	Long term care facility awaiting discharge	2	Data current as of 7/24/20		
	346183392955	 29 COVID+ on ventilator 55 Admitted 7/23 for COVID 47 Discharged on 7/23 for COVID 	346 Total COVID+ Hospitalized 43 183 COVID+ ICU 8 39 COVID+ non-ICU 35 29 COVID+ on ventilator 4 55 Admitted 7/23 for COVID 4 47 Discharged on 7/23 for COVID 9		