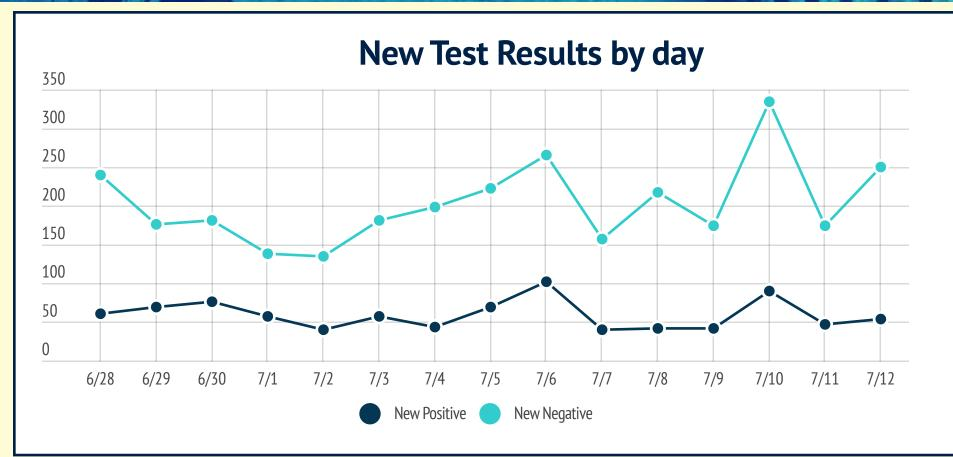
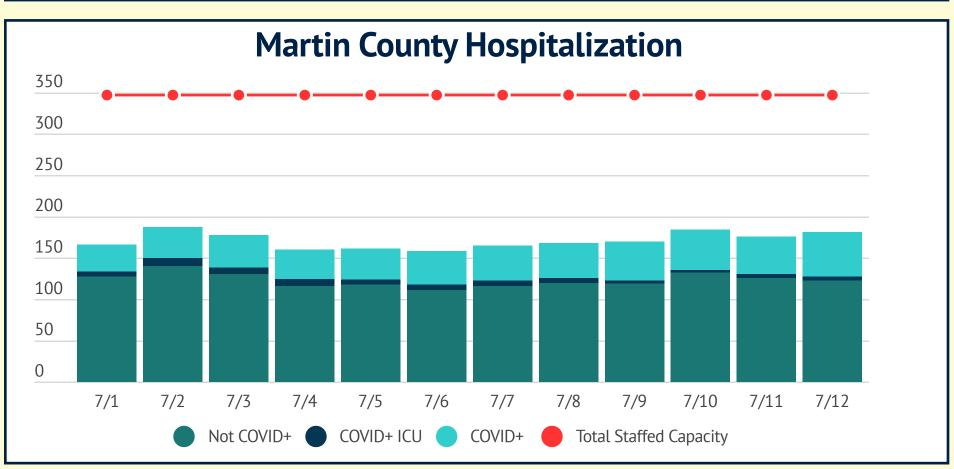
## **Martin Together**







## Test Results Returned by Day

Positive Cases 2734

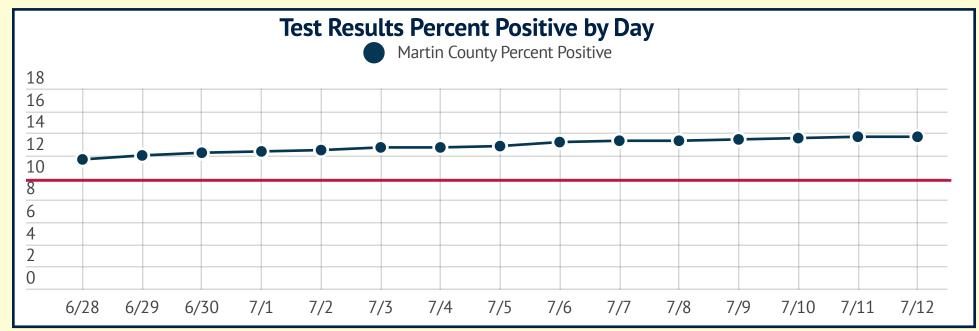
Negative Test Results 17177

Total Test Results 19935

Test Results Percent Positive 13.7%

Total Deaths 42

Cumulative Positive Cases by Location	
1354	
791	
178	
227	
104	
18	
62	



## **Staffed Capacity Hospital Availability** 346 Total COVID+ Hospitalized Total Beds 57 COVID+ ICU Total Beds Available Total ICU Beds COVID+ non-ICU 52 Total ICU Beds Available COVID+ on ventilator Admitted 7/11 for COVID Occupied **Total Ventilators** 166 beds 180 beds Total Ventilators Available Discharged on 7/11 for COVID Long term care facility awaiting discharge Data current as of 7/12/20