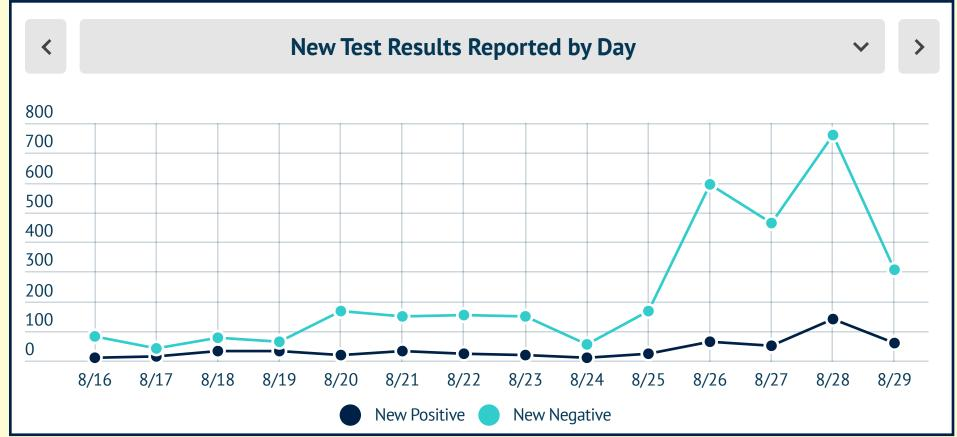
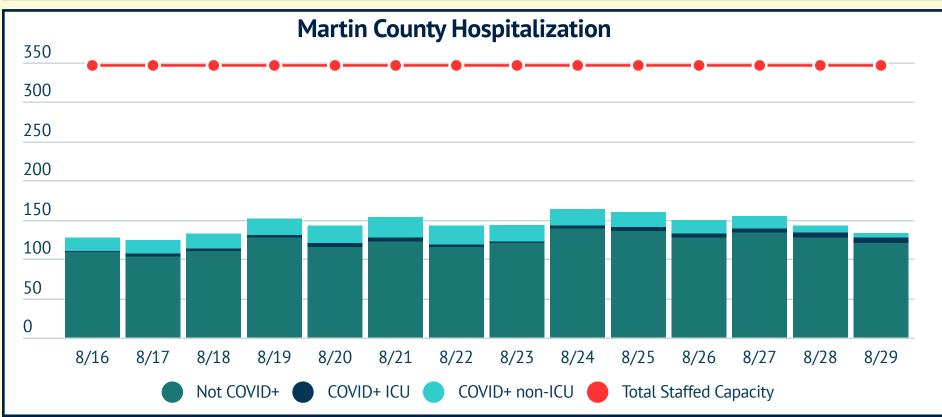
## MARTIN TOGETHER

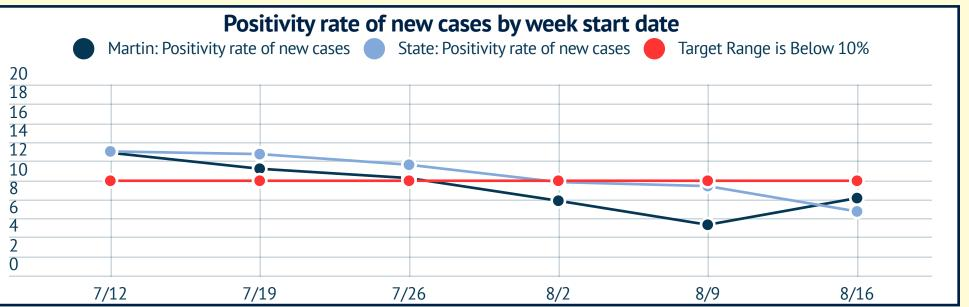
\*\*DOH has reported the recent significant increases in test results (both negative and positive) are due to input of older case data and duplicates will likely need to be removed from the dashboard. Impacts and fluctuations are likely for all case data, including Martin County totals and percentages. \*\*\*





<	<b>Cumulative Case Data f</b>	for Martin >			
Total	Positive Cases	4,420			
Total Negative Test Results 25,837					
Total Tested 30,312					
Perce	14.58%				
Total	Deaths	114			
	Total Total Total Perce	Total Positive Cases Total Negative Test Results			

< Cumi	ulative Cases by City			>
Stuart	2,085	Non-resident		30
Indiantown	947	Other		197
Hobe Sound	410			
Palm City	510			
Jensen Beach	241			



Staffed Capac	Staffed Capacity beds 💙				
Total Beds	346	Total COVID+ Hospitalized	12	Starred capacity seas	
Total Beds Available	213	COVID+ ICU	6		
Total ICU Beds	39	COVID+ non-ICU	6		
Total ICU Beds Available	23	COVID+ on ventilator	4		
Total Ventilators	59	Admitted 8/28 for COVID	3		
Total Ventilators Available	54	Discharged on 8/28 for COVID	6	Available Occupied	
		Long term care facility awaiting discharge	0	Data current as of 8/29/20	