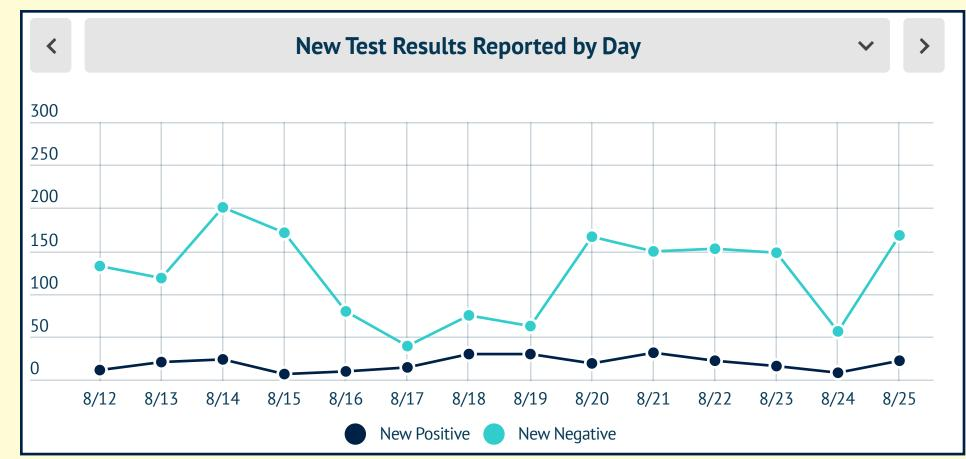
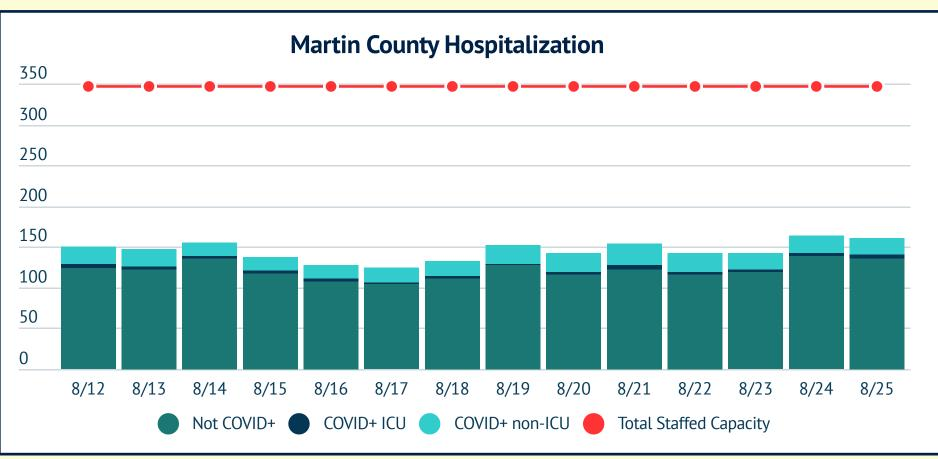
MARTIN TOGETHER

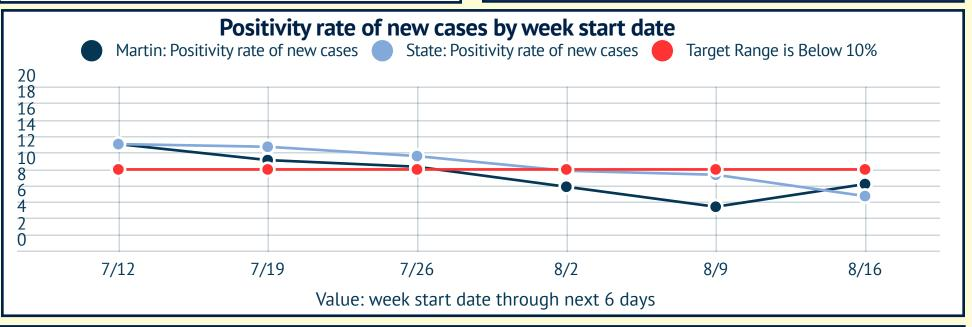






<	Cumulative Case Data for	Martin >				
Total Positive Cases 4,112						
Total Negative Test Results 23,713						
Total Tested 27,874						
Percent Positive 14.76%						
Total	tal Deaths 112					

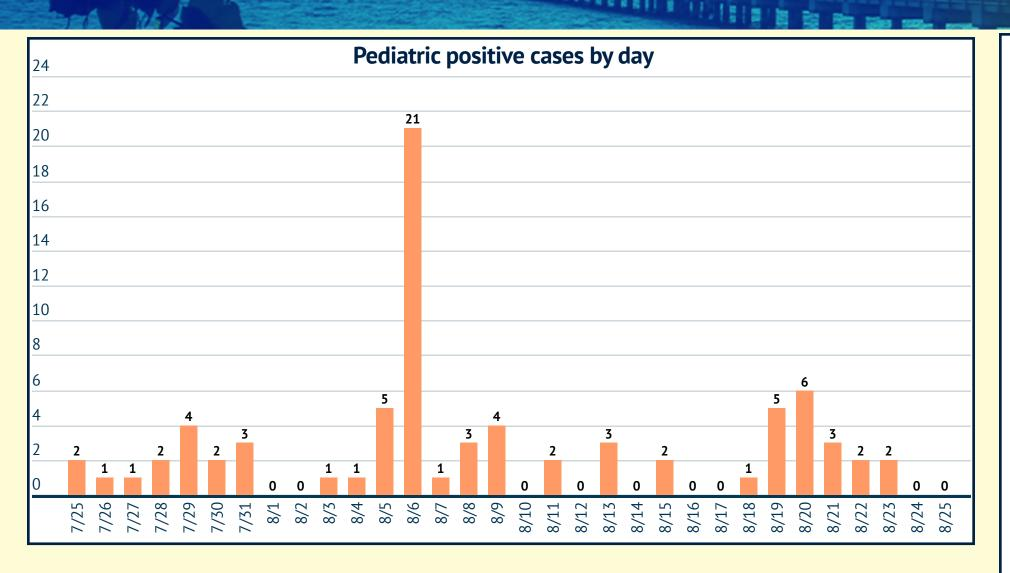
< Cum	~	>		
Stuart	1,957	Non-resident		27
Indiantown	938	Other		182
Hobe Sound	352			
Palm City	426			
Jensen Beach	230			



Staffed Capac					
Total Beds	346	Total COVID+ Hospitalized	24	Staffed Capacity beds ✓	
Total Beds Available	186	COVID+ ICU	5		
Total ICU Beds	39	COVID+ non-ICU	19		
Total ICU Beds Available	25	COVID+ on ventilator			
Total Ventilators	59	Admitted 8/24 for COVID	6		
Total Ventilators Available	54	Discharged on 8/24 for COVID	6	Available Occupied	
		Long term care facility awaiting discharge	0	Data current as of 8/25/20	

MARTIN TOGETHER





The New Test Results Reported by Day; defined by FDOH as of 8/11:

- Testing: Total positive persons tested for all Florida and non-Florida resident types, including Florida residents tested outside of the state, and those tested at private facilities. Indicates total number of positive, negative, and inconclusive test results reported to Florida Department of Health by day.
- Testing: Total negative persons tested for all Florida and non-Florida residents, including Florida residents tested outside of the state, and those tested at private facilities.
- Total number of people tested, sum of positive, negative and inconclusive persons

The weekly positivity rate for new cases; defined by FDOH as of 8/11:

Percent positive for laboratory testing: The number of newly positive Florida residents divided by the total number of people with test results, excluding persons who previously tested positive. Only PCR and antigen testing are included in these figures. These values are based on a weekly sum of testing statistics and do not include people who had inconclusive laboratory test results.

- Negative: All persons with negative test results in a week by county, excluding persons who previously tested positive. If a person tests negative twice within the week-long data period, they are only counted as one person in the negative category. There is no double counting of persons who tested negative within the same week.
- Positive: All Florida residents with their first positive test result in a week by county.
- Total: All Florida residents with their first positive test result plus the number of persons with negative test results in a week by county, excluding persons who previously tested positive. Inconclusive tests are not included in this total.
- Events: The number of cases in Florida residents per week by county based on the day the person's symptoms started or the date the laboratory result was reported to DOH, if no symptom date is known. Cases include only confirmed cases based on a positive COVID-19 PCR or antigen laboratory result

Cumulative Percent Positive:

• Calculated by dividing the sum of positive by the sum of total; the percent of people who had a positive antigen or PCR laboratory test out of the total number of people tested. Each person is only counted once, regardless of how many times they were tested. If a person ever has a positive lab result, then they will be only counted as positive. If a positive case later tests negative, they will still only be counted once as a person who tested positive and will not be counted towards the number of people who tested negative.

Data current as of 8/25/20